


1/2

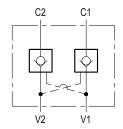
RE 18307-21/09.11

Replaces: RE 18307-21/04.10

Pilot operated check, dual



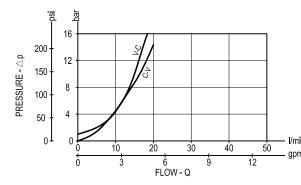
VSO-DE-DL 05.53.03 - X - 09 - Z



Description

Flow is allowed to pass in one direction (V1 to C1 or V2 to C2), then the valve remains closed (checked) in both reverse directions (C1 to V1 or C2 to V2) in order to hold and lock in position the cylinder or other actuators; reverse flow is possible only when sufficient pilot pressure is applied at V2 or V1, which act as cross connected pilot ports, and the pilot piston lifts the poppet from its seat overcoming cylinder port pressure.

Performance



Technical data

Hydraulic

| Operating pressure | bar (psi) | 350 (5000) |
|--------------------|-------------|------------|
| Max. flow | I/min (gpm) | 20 (5) |

The version with O-Ring and heavier spring is generally recommended.

General

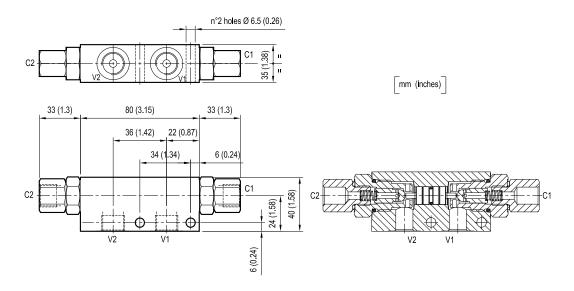
| Manifold material | Aluminium |
|-------------------|-----------|
|-------------------|-----------|

Note: aluminium bodies are often strong enough for operating pressures exceeding 210 bar (3000 psi), depending from the fatigue life expected in the specific application. If in doubt, consult our Service Network.

| Weight | kg (lbs) | 0.7 (1.5) |
|-------------------------|----------|----------------------------------|
| Fluid temperature range | °C (°F) | between -30 (-22) and +100 (212) |
| Other technical data | | see data sheet RE 18350-50 |

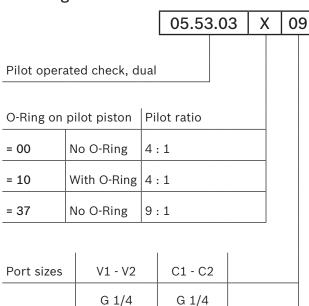
Note: for applications outside these parameters, please consult us.

Dimensions



Z

Ordering code



| | | SPRINGS |
|------|----------------------------|--------------------------------|
| | | Cracking pressure bar (psi) |
| = 00 | only for X=00 and X=37 | 3 (44) |
| = 01 | for X=00, X=10 and X=37 | 8 (116) |

| Туре | Material number |
|-----------------|-----------------|
| 055303000900000 | R930002424 |
| 055303000901000 | R930002425 |
| 055303100901000 | R930002433 |
| 055303370900000 | R930002437 |
| 055303370901000 | R930002438 |
| | |

| Туре | Material number |
|------|-----------------|
| | |
| | |
| | |
| | |
| | |
| | |
| | |
| | |

Bosch Rexroth Oil Control S.p.A. Via Leonardo da Vinci 5 P.O. Box no. 5

41015 Nonantola – Modena, Italy

Tel. +39 059 887 611 Fax +39 059 547 848

motion-control-valves@oilcontrol.com www.boschrexroth.com

© This document, as well as the data, specifications and other information set forth in it, are the exclusive property of Bosch Rexroth Oil Control S.p.a.. It may not be reproduced or given to third parties without its consent.

The data specified above only serve to describe the product. No statements concerning a certain condition or suitability for a certain application can be derived from our information. The information given does not release the user from the obligation of own judgment and verification. It must be remembered that our products are subject to a natural process of wear and aging.

Subject to change.